

daRoller.com

About Us

daRoller started in 2014. We serve manufacturers of conveying systems located in the US, Canada, Central and South America across a broad range of industries.

We are the exclusive distributor and licensee of Damon rollers and bearings in the Americas.

daRoller was started because we saw that conveyor manufacturers need a supplier who is quick, agile, and willing to do what others are not willing to do. Our daRoller team will analyze your unique needs and we'll tailor a solution for you.





CONTENTS

Roller Overview 2 - 13
Conveyor Roller Selection
Load Capacity
Tube Material5
Tube Surface Treatment
Shaft 8
Bearing
Roller Part Number (order code)
Gravity Conveyor Roller Series 14 - 20
1100 Series Light/Medium Duty Conveyor Roller
1200 Series Universal Conveyor Roller
Driven Conveyor Roller Series 22 - 43
Driven Conveyor Roller Series22 - 432230 Series Single Grooved O-Belt Conveyor Roller26
2230 Series Single Grooved O-Belt Conveyor Roller
2230 Series Single Grooved O-Belt Conveyor Roller262240 Series Double Grooved O-Belt Conveyor Roller28
2230 Series Single Grooved O-Belt Conveyor Roller262240 Series Double Grooved O-Belt Conveyor Roller282250 Series Poly-V Conveyor Roller30
2230 Series Single Grooved O-Belt Conveyor Roller262240 Series Double Grooved O-Belt Conveyor Roller282250 Series Poly-V Conveyor Roller302260 Series O-Belt Conveyor Roller34
2230 Series Single Grooved O-Belt Conveyor Roller 26 2240 Series Double Grooved O-Belt Conveyor Roller 28 2250 Series Poly-V Conveyor Roller 30 2260 Series O-Belt Conveyor Roller 34 2311/2321 Series Steel Single/Double Sprocket Roller 38
2230 Series Single Grooved O-Belt Conveyor Roller 26 2240 Series Double Grooved O-Belt Conveyor Roller 28 2250 Series Poly-V Conveyor Roller 30 2260 Series O-Belt Conveyor Roller 34 2311/2321 Series Steel Single/Double Sprocket Roller 38
2230 Series Single Grooved O-Belt Conveyor Roller 26 2240 Series Double Grooved O-Belt Conveyor Roller 28 2250 Series Poly-V Conveyor Roller 30 2260 Series O-Belt Conveyor Roller 34 2311/2321 Series Steel Single/Double Sprocket Roller 38 2C21 Series Sprocket Roller 42
2230 Series Single Grooved O-Belt Conveyor Roller262240 Series Double Grooved O-Belt Conveyor Roller282250 Series Poly-V Conveyor Roller302260 Series O-Belt Conveyor Roller342311/2321 Series Steel Single/Double Sprocket Roller382C21 Series Sprocket Roller42Curve Conveyor Roller Series44 - 53



Roller Overview

Conveyor Roller Selection

Is the product suitable for a roller conveyor?

Products:

A Product with a hard and flat bottom surface such as cardboard, flat bottom plastic boxes, metal work bins, wooden pallets, etc. are suitable for roller conveyors. Product with a bottom surface that is soft or irregular such as soft boxes, bags, components with an irregular bottom etc. are not suitable to be conveyed on a roller conveyor.











Objects with a small contact surface i.e. point contact or line contact, may damage the roller (localized abrasion, damage to the tapered sleeve, etc.)

Environment:

Plastic components are fragile at low temperatures. Different series rollers are suited to different temperatures (check characteristics for each series). When exceeding the specified temperature range, please contact us.

Roller Length

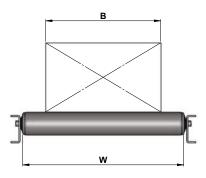
The suitable length of the roller should be selected according to the width of the product (length of roller surface, indicated by W). For straight conveying, calculate according to the formula below:

$W=B+\Delta B$

In the formula:

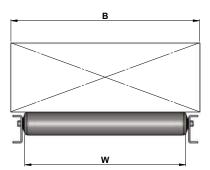
B = width of goods

 ΔB = clearance, typically add 50 – 150 (mm)



for curved conveying, please refer to page 47 for roller length selection.

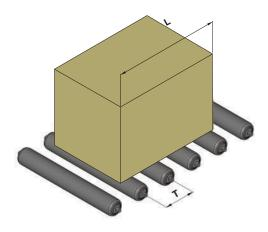
For goods with a sturdy base, where safety and normal conveying is not compromised, the width of the goods can exceed the width of the roller.





Roller Pitch

To ensure proper conveying of goods, the principles of selecting the correct roller pitch (roller center distance, indicated by T) is a minimum 3 rollers to support the goods at any moment, i.e. $T \le 1/3L$. Some products may require a closer pitch.



- 1. The pitch of double sprocket conveyors must be calculated in multiples of 1/2 the chain pitch.
- 2. The pitch of poly-V rollers is limited by the type of poly-V roller.

Different Conveying Modes

- 1. Gravity conveying: Manual pushing or declined roller bed:
 - Polymer bearing housing: 1200 series (black cap)
 - Non-precision steel bearing housing: **1100 series**
- 2. Powered conveying: AC gear motor drive or motor roller drive:
 - O-ring conveyor roller: 2230/2240 series
 - Poly-V conveyor roller: 2250 series
- 3. Curve conveying:
 - Segmented plastic tapered roller:
 1600, 2640, 2650 series



Roller Overview

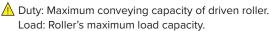
Load Capacity

The main factors which determine the roller load capacity are the tube, shaft and bearing. The load capacity is dictated by the weakest of them:

- Excessive load will distort the tube during roller operation which may result in permanent damage leading to unstable conveying of the product.
- If the load capacity of the shaft is insufficient, it will change the capacity of the bearing and influence the running performance.
- 3. If the load exceeds the permitted load of the bearing, it will greatly reduce the bearing's lifespan.

Roller capacity is based on:

- The load of a single roller is uniformly distributed on the roller surface (not point load).
- The method of mounting the shaft to the conveyor frame. For example a internal threaded shaft has a higher load capacity than a spring loaded shaft.
- Steel tube and stainless steel tube have similar mechanical properties with regards to load capacity, so they are typically considered to have same load capacity.
- 4. Increasing the thickness can strengthen the tube's impact resistance (not easy to dent), but has little influence on the roller's load capacity.
- 5. In some modes of conveying, especially in belt driven conveying, duty plays a decisive role rather than the load. The duty depends on the driving force such as belt and chain tension.

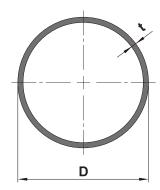




Tube Material

Steel

Steel tubes with precision welding become the most commonly used material for conveyor roller manufacturing. Precision welding tube satisfy the requirements for mechanical properties and curvature, and the advantages are appearance, balance and cost.



Common Steel Tube size:

Tube Diameter (D) IMPERIAL (inches)	Tube Diameter (D) METRIC (mm)	Wall thickness (t)
Ф 1.375	Ф 35	18ga/1.2mm
Ф 1.9	Ф 48.6/48.3	16ga/1.6mm
Ф 2.5	Ф 63	11ga/3.0mm

Aluminum

The hardness of aluminum alloy is only 1/3 in comparison to steel tube and stainless steel tube. It weighs only 36% of steel tube and is suitable for light weight applications.

PVC

The load capacity of PVC tube is much lower than steel tube of the same diameter but has the following features:

- 1. Corrosion resistant, good chemical stability.
- 2. Easy cleaning.
- 3. The roller is light, easy start-up.
- 4. Low noise.

Stainless Steel

Welded stainless steel tube is a commonly used material for conveyor rollers. It has an attractive appearance, good corrosion resistance and is much more durable than common steel tube.



Roller Overview

Tube Surface Treatment

Galvanized

Forms a homogeneous, compact, well combined zinc coating through electrolysis. Compared with other metal, zinc is economic and easy to use for coating. Corrosion prevention plating allows zinc to be used widely in the area of steel parts protection, especially in preventing oxide etch and is a common surface treatment for conveyor rollers.

- The typical thickness of the zinc layer for rollers is 0.5 mil.
- 2. Sealing ensures galvanized tube is more rust resistant than uncoated tube.
- Galvanizing does not have strong resistance to abrasion. It will wear gradually during operation. If required, you can choose hard chrome plating or other surface treatments.

Urethane Sleeve

For effectively improving conveying efficiency, eliminating slip such as specified area acceleration, small inclines, etc., friction is needed between the contact surfaces. Roller lagging is the most commonly used method. It may also provide protection to the conveyed surface of the product and reduce the conveying noise.

Urethane:

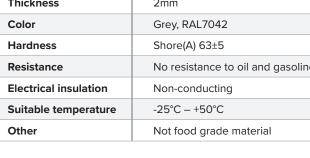
- 1. High elasticity under room temperature.
- 2. Good mechanical hardness, small loss on lag.
- 3. Good electrical insulation properties.
- 4. Alkali resistant. No resistance to strong acids.
- 5. Low resistance to oil and solvent.
- 6. Provide quiet operation.
- 7. Can be different hardness but most common is 83A.



PVC Sleeve

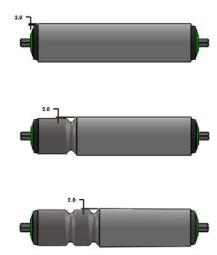
As an alternative to traditional urethane lagging, you can select PVC sleeving which has similar properties. The PVC sleeve has increased friction, bottom surface protection and reduced noise. It has a short lead time and is more cost effective.

Material	Soft PVC
Tube diameter	Ф48.6/48.3mm
Thickness	2mm
Color	Grey, RAL7042
Hardness	Shore(A) 63±5
Resistance	No resistance to oil and gasoline
Electrical insulation	Non-conducting
Suitable temperature	-25°C – +50°C
Other	Not food grade material





Typically the sleeve covers the roller's outside surface (as picture) but not between the grooves or between the end of the roller and the first groove.



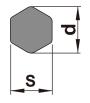


Roller Overview

Shaft

The total load on the roller is borne by the shaft which must sustain the entire weight. daRoller uses carbon steel as the shaft material. Stainless or aluminum axles are available.

Shaft Size



Hexagonal shaft:

 $S\Phi = \frac{5}{16}$ ", $\frac{7}{16}$ ", $\frac{11}{16}$ " hex

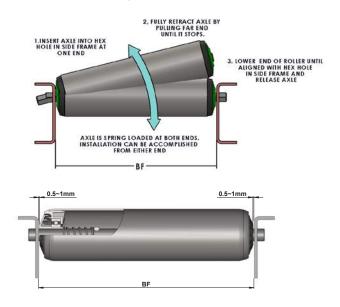
Installation Method

There are several types of roller installation. Different installation methods influence the load capacity of the roller.

Following are examples of common installation methods and their features. Installation method can be customized.

Spring loaded:


- This is the most popular installation method for rollers.
 Assembly and disassembly is simple and quick.
- 2. Installation clearance is required between the inner width of the frame and the roller. Different clearances are required for different roller diameters, shaft diameters and height of roller. Typically allow 1/16" gap each side.
- 3. Cross braces are required between the frames to stabilize and reinforce the conveyor.
- 4. All rollers are spring loaded both ends as standard.





Internal thread:

- 1. The roller is fastened to the frame with a bolt on each end.
- 2. Assembly and disassembly is more time consuming.
- Bolt hole clearance in the frame should not be too large. Typically the clearance should be 0.5mm.
 For example, for an M8 bolt the recommended mounting hole is Φ8.5mm.







Roller Overview

Bearing

The bearings are the most important component of the roller. The correct choice of bearing directly determines the reliability and lifespan of the roller.

Common Types

Depending on the roller application, the roller will utilize different types of bearings with the appropriate tolerance, lubrication and seal.

Lubrication:

- 1. Good adhesion, difficult to run off and leak.
- 2. Lubricated for life, no need to regrease.

Clearance:

The clearance of the bearing ensures the bearing runs freely, smoothly and without resistance. To ensure the bearing runs reliability and the axis remains centered, the number of balls to bear the load is maximized.

Seal:

The purpose of the bearing seal is to prevent inner grease from leaking and outside contaminants such as dust, water and other contaminants from entering into the inside of the bearing. The seal ensures the bearing runs with the utmost sustainability.

We use the RZ sealing method which combines the advantages of both the RSand ZZ. It has the same low friction as the ZZ and also has similar seal and dust proof performance to the RS.



Roller Part Number

1 Series Feature

The specifications and details including conveying method, structural features, driving mode. The first character refers to the roller's conveying method.

- 1 = gravity conveyor roller series
- 2 = driven conveyor roller series
- 3 = accumulating conveyor roller series

2 Tube Features

The specifications and details of roller tube material, diameter and surface treatment.

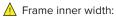
3 Shaft Features

The specifications and details of shaft material, diameter, surface treatment and installation method.

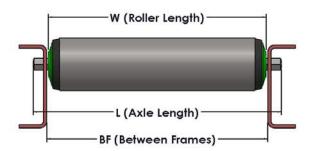
(4) Roller BF

Roller's 4-digit BF in millimeters. This may vary between different types of rollers. Use W to indicate width.

- (5) **Shaft Length** (A = standard length)
- **6** Bearing Type

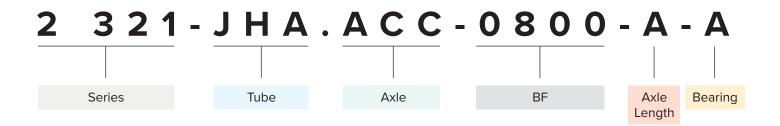


Use BF to indicate the distance between two frames. Generally this is the key factor in determining the roller length. Please use "BF" as the basis of calculating the length when selecting rollers.





Roller Part Number



Part Numbering System

Series		Tube		
#	###	Α	В	С
1 = no driver	100 = less than precision bearings	Finish	Size	Cover
(no grooves,	200 = precision bearings	J = Mill Finish Steel	D = 38 x 1.2	C = No Surface treatment
no poly-v, etc)				
		N = Stainless Steel	A = 1 3/8 x 18ga	A = Zinc plated/galv
2 = with driver	230 = one groove; precision bearings	A = Aluminum Pipe	G = 48.6 x 1.5	D = Steel w PVC cover
(no grooves,	240 = two grooves; precision bearings	P = PVC Pipe	N = 1.9 x 16ga	V = Steel w PU cover
no poly-v, etc)	250 = poly-v; precision bearings	S = PreGalv or ZAM	H = 50 x 1.5	E = Steel w rubber lagging
	260 = poly-o; precision bearings		W = 50 x 2	S = Steel w PU lagging
	311 = steel one-sprocket hub		o = 60 x 2	
	321 = steel two-sprocket hub		Q = 2.5 x 11ga	
	C21 = welded sprockets on OD of tube		s = 76 x 3	
	600 = tapered no driver		Z = 1.9 x 12ga	
	630 = tapered one-groove			
	640 = tapered two-groove			
	650 = tapered poly-v			



Axle				
Α	В	С		
Finish A = Mill Finish Steel	Size C = 12mm dia	Retention A = Spring load		
B = Zinc plated N = Stainless D = Aluminum	D = 15mm dia E = 20mm dia B = 8mm dia F = ½6 (11mm) hex A = 6mm or ½" dia H = ½6 hex J = ½6 hex L = Compound 14mm dia	B = Flat mill C = Female thread S = Double Spring		

Axle Igth
А
A = standard lgth
= non-standard
lgth in mm

Bearing
Α
A = 6002RZ ABEC-1
Green End Cap
Greased for 1.9
B = 6002RZ ABEC-1
Black Cap
Oil/Grease Combo
(light running) for 1.9
C = 6002RZ ABEC-1
Green Cap
Stainless Steel for 1.9
D = Non Precision Oiled
Zinc Plated
E = Non Precision Greased
Zinc Plated
F = ABEC-1
Bearings for 1 % rollers
G = ABEC-1
Bearings for 2 ½" Rollers
H = Stamped Bearings



GRAVITY CONVEYING

Gravity conveyors are the simplest method of conveying goods. Rollers are non-powered. Goods are moved and conveyed by gravity or manually pushed. It is usually arranged horizontally or declined.

Horizontal:

The goods are pushed manually along the conveyor. Suitable for conveying short distances and infrequent work.

Declined:

The goods are conveyed along a declined conveyor by gravity. Increasing the weight of the goods and the angle of the decline increases th



Rollers are listed according to their series and available features.

Products Features	Series	Diameter IMPERIAL (inches)	Diameter METRIC (mm)	Bearings	Page
Non or semi-precision bearing, the ability to withstand impact loads is better than other series.	1100	Ф1 3/8, 1.9, 2.5	Ф35/48/63.5		16-17
Polymer bearing housing, most popular in carton conveyors and low noise. Available in grease packed or light running.	1200	Ф1 3/8, 1.9	Ф35/48/	The state of the s	18-19
Steel Housing Precision	1200	Ф2.5	Ф63		18-19





Light, Medium Duty Conveyor Roller

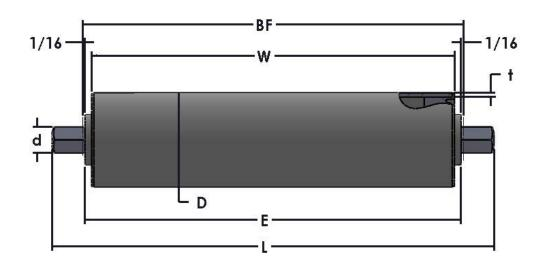
Product Features:

- Fitted with non-precision or semi-precision bearings.
- The ball bearing tolerance is greater than a precision ball bearing.
- They can be used in both high and low temperature applications.
- Anti-static design.
- Higher noise levels compared with precision ball bearings.
- Not suitable for powered conveyor.
- Temperature range -4F° 176°F.

Specifications:

Bearing Unit		
Semi-precision bearing or non-precision	Steel, Zinc plated	





Tube Diameter Imperial (inches)	Tube Diameter Metric (mm)	Shaft	Dimensions
1 3/8"	35	1⁄4" diameter	BF = E + 1/8"
1 3/8"	35	5/16" hex	BF = E + 1/8"
1.9"	48.3	7∕16" hex	BF = E + 1/8"
2.5"	63.5	¹¹ / ₁₆ " hex	BF = E + 1/8"

Tube	D*T	Shaft			
		1⁄4" diameter	5/16" hex	7∕16" hex	¹¹ / ₁₆ " hex
	1 3/8" x 18ga	1100-SAC.AAS	1100-SAC.AHS	-	-
Galvanized Steel	1.9" x 16ga	-	-	1100-SNC.AFS	-
Galvariizea Steel	1.9" x 12ga	-	-	1100-JNC.AFS	
	2.5" x 11ga	-	-	-	1100-SQC.AJS





Universal Conveyor Roller

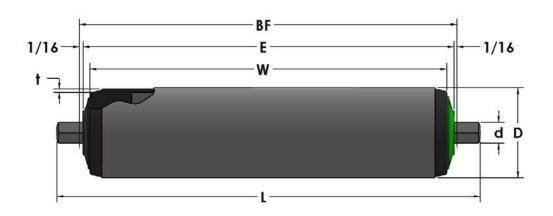
Product Features:

- The most widely used and powered in the gravity roller series. Commonly used in carton conveying/gravity applications.
- The bearing end cap consists of a precision ball bearing, which provides an smooth and quite running roller.
- Can be configured with different bearings according to the application.
 Can meet the requirements for light gravity chutes.
- Suitable for the high speed applications. Maximum speed varies with roller length and diameter. Maximum speed up to 120m/min.
- Anti-static configuration available (only effective when rolling).
- Temperature range: 23°F 104°F.

Specifications:

Bearing Unit	
Bearing housing	Polyamide, black
End cap	Polypropylene, daRoller green or black
Precision ball bearing	6002





1200 Series Spring Loaded

Tube Diameter Imperial (inches)	Tube Diameter Metric (mm)	Shaft	Dimensions
1 3/8"	35	5/16" hex	BF = E + 1/8"
1.9"	48.3	7∕16" hex	BF = E + 1/8"
2.5"	63.5	¹¹ / ₁₆ " hex	BF = E + 1/8"

Tube	D*T	Shaft						
		⁵ / ₁₆ " steel hex	7/ ₁₆ " steel hex	7/ ₁₆ " stainless hex	7⁄ ₁₆ " alum hex	11/ ₁₆ " steel hex		
	1 3/8" x 18ga	1200-SAC.AHS	-	-	-	-		
Galvanized	1.9" x 16ga	-	1200-SNC.AFS	-	-	-		
Steel 1.9" x 12ga	1.9" x 12ga	-	1200-JNC.AFS	-	-	-		
	2.5" x 11ga	-	-	-	-	1200-SQC.AJS		
Stainless Steel	1.9" x 16ga	-	-	1200-NNC.NFS	-	-		
Aluminum	1.9" x 16ga	-	1200-ANC.AFS	-	1200-ANC.DFS	-		
PVC	50mm x 2.5mm	-	1200-PHC.AFS	-	1200-PHC.DFS	-		

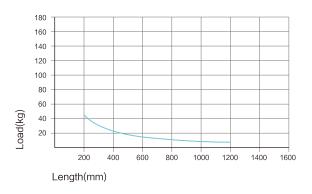
Stainless bearings only available in 1.9 grease packed green PVC available with grease packed or light running bearings and drill & tap available

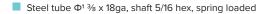


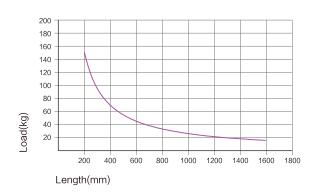
da Roller

1200 Series Gravity Conveyor Roller

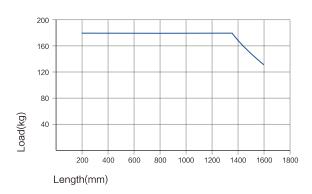
1200 Series Static Load Capacity







■ Steel tube Φ1.9 x 16ga, shaft 7/16 hex, spring loaded



Steel tube Φ2.5 x 11ga, shaft 11/16 hex, internal thread

Above data shows the static load capacity of the roller for a uniformly distributed load. Dynamic load = approx static load x 2.





DRIVEN CONVEYING

Driven conveying transports goods utilizing round belts, Poly-V belts or sprockets to transmit power. According to the driving method, it may be classified as "belt driven conveying" or "chain driven conveying."

Belt Driven:

Reliable, low noise and able to run at high speed. Oily environments should be avoided.

Chain Driven:

High load capacity. Suitable for a wide range of working environments including oil and higher temperatures. The conveying speed should not exceed 30m/min. (100FPM)



Rollers are listed according to their series and available features.

Products Features	Series Driving		Diameter IMPERIAL (inches)	Diameter METRIC (mm)	Page
O-belt drive, light/medium duty conveying, widely applied in carton conveying,	2230				26-27
custom groove position.	2240		Ф1 3/8, 1.9, 2.5	Ф35/48/63	28-29
	2260				34-36
Poly-V pulley, medium duty conveying, high speed, low noise.	2250	-	Ф1 ¾, 1.9, 2.5	Ф48/50	30-33
Chain driven	23 11-21 2C21		Ф1.9, 2.5	Ф48/63	38-43

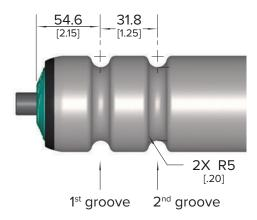


Driven Conveyor Roller

About Duty

- 1. Duty is the maximum conveying capacity of driven roller (it's not the roller's maximum load capacity). For more information about the load capacity, refer to the load capacity of 1200 series 1.9" diameter roller on page 20.
- 2. In driven conveying, duty plays a decisive role.
- 3. The duty capacity of the rollers depends on the drive method and drive capacity of the O-belt. Product should not exceed 65lb (30kg).

Standard Groove Location



Double Grooved Drive

- 1. Simple arrangement. Easy installation and maintenance.
- 2. The driving torque deteriorates rapidly from roller to roller. typically single MDR can only drive 8-9 rollers. The weight of a single item to be conveyed should not exceed 65lb (30kg).

Double Grooved Drive Layout:









Single Grooved Conveyor Roller

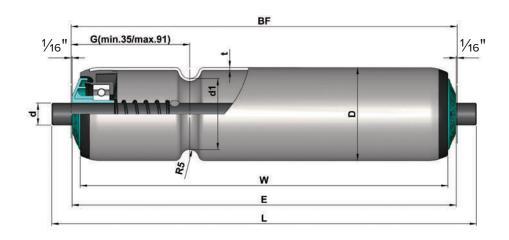
Product Features:

- Compared with chain drive, the O-belt drive has the advantages of low noise and high speed. It is widely used for light/medium duty carton conveying.
- The bearing end cap consists of a precision ball bearing, a polymer housing and end cap seal. Combined they provide a smooth and quiet running roller.
- The design of the end cap protects the bearings by providing excellent resistance to dust and splashed water.
- The position of the grooves can be customized.
- · Anti-static design (only effective when rolling).
- Temperature range: -5°C +40°C.

Specifications:

Bearing Unit	
Bearing housing	Polyamide, black
End cap	Polypropylene, daRoller green
Precision ball bearing	6002





G std groove 55mm & 87mm

2230 Series Spring Loaded

Tube Diameter Imperial (inches)	Tube Diameter Metric (mm)	Shaft	Dimensions	
1.9"	48.3	7⁄16" hex/11mm	BF = E + 1/8"	

Tube	D*T	Shaft		
		₹% steel hex	₹%16" stainless hex	
Galvanized Steel	1.9" x 16ga	2230-SNC.AFS	-	
Stainless Steel	1.9" x 16ga	-	2230-NNC.NFS	





Double Grooved Conveyor Roller

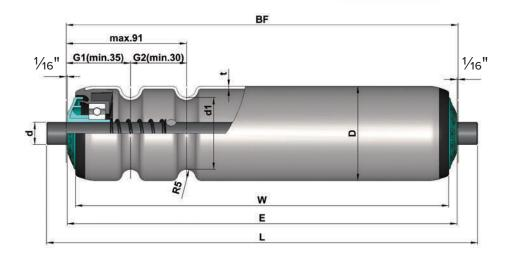
Product Features:

- Compared with chain drive, the O-belt drive has the advantages of low noise and high speed. It is widely used for light/medium duty carton conveying.
- The bearing end cap consists of a precision ball bearing, a polymer housing and end cap seal. Combined they provide a smooth and quiet running roller.
- The design of the end cap protects the bearings by providing excellent resistance to dust and splashed water.
- · Anti-static design (only effective when rolling).
- Temperature range: -5°C +40°C.

Specifications:

Bearing Unit	
Bearing housing	Polyamide, black
End cap	Polypropylene, daRoller green
Precision hall bearing	6002





2240 Series Spring Loaded

Tube Diameter Imperial (inches)	Tube Diameter Metric (mm)	Shaft	Dimensions
1.9"	48.3	7/16" hex/11mm	BF = E + 1/8"

Tube	D*T	Shaft		
		⅓16" steel hex	⅓6" stainless hex	
Galvanized Steel	1.9" x 16ga	2240-SNC.AFS	-	
Stainless Steel	1.9" x 16ga	-	2240-NNC.NFS	



da Roller

2250 Series Driven Conveyor Roller



Poly-V Conveyor Roller

Product Features:

- The poly-V pulley is located at the end of the roller which separates the drive area and the conveying area making the conveying smooth, high speed and low noise.
- For 1 % and 1.9 rollers, the bearing end cap consists of a precision ball bearing, a polymer housing and end cap seal. Combined they provide a smooth and quiet running roller. Poly-V pulleys for 2.5" diameter rollers are steel and welded to the tube.
- ISO9982 PJ series poly-V. Total of 9 grooves at 2.34mm pitch for 1 % and 1.9 rollers. Total of 16 grooves are provided for 2.5" rollers (2 sections of 8 each).
- Various PJ belt lengths available to suit different roller centers.
- Suitable for the high speed applications. Maximum speed varies with roller length and diameter. Maximum speed up to 120m/min.
- Temperature range: -5°C +40°C.

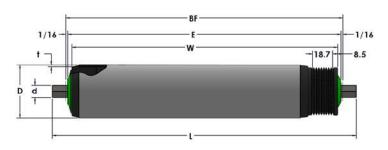
Specifications:

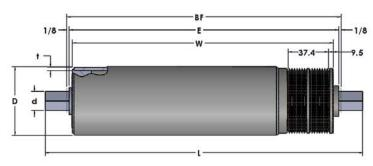
Bearing Unit	1.9 & 1 ³ ⁄8	2.5
Bearing housing	Polyamide, black	Steel
End cap	Polypropylene, da Roller green	Steel

Drive Element		
Poly-V wheel	Polyamide, black	Steel

Poly-vee belts are available.







2250 Series Spring Loaded

						COVERS	
				Shaft		Polyurethane 85A 1/8"	Soft PVC 63A
Tube Diameter	Material	Wall Thickness	5/16" Hex	7/16" Hex	11/16" Hex	Orange	PVC Gray
1 3/8"	Galvanized	0.048"	*			*	
1.9"	Galvanized	0.06"		*		*	*
	Stainless	0.060"		*		*	*
1.96"	Gray PVC	0.098"		*			*
2.5"	Galvanized	0.12"			*	*	



2250 Series Driven Conveyor Roller

About Duty

- 1. Duty is the maximum conveying capacity of driven roller (it's not roller's maximum load capacity). For more information about the load capacity, refer to the load capacity of 1200 series 1.9" diameter roller on page 20.
- 2. In driven conveying, duty plays a decisive role.
- 3. The duty capacity of the roller is based on the drive method and the type of Poly-V belt. The duty rating is high when fewer rollers are driven or selecting the 3 or 4 groove Poly-V belt.
- 4. The duty capacity for each unit can be as high as 220lb (100kg) when the 3 groove poly-vee belt is used.

Roller Center Pitch

Poly-V belt selection according to the roller pitch, please refer to the following chart:

	Types of poly-V belt for 1.9" diameter		
Roller pitch (mm)	2 grooves	3 grooves	
60~63	2PJ256	3PJ256	
73~75	2PJ286	3PJ286	
76~78	2PJ290	3PJ290	
87~91	2PJ314	3PJ314	
97~101	2PJ336	3PJ336	
103~107	2PJ346	3PJ346	
119~121	2PJ376	3PJ376	
129~134	2PJ416	3PJ416	
142~147	2PJ435	3PJ435	
157~161	2PJ456	3PJ456	



MIN/MAX CEN' FOR 43MM	TER DISTANCE 1 PULLEYS	MIN/MAX CENT FOR 60MM		# of Ribs + Belt Number =
Min (mm)	Max (mm)	Min (mm)	Max (mm)	Belt Part Number
N/A	N/A	N/A	N/A	PJ206
N/A	N/A	N/A	N/A	PJ214
48.2	51.7	N/A	N/A	PJ236
54.4	58.1	N/A	N/A	PJ246
60.0	64.9	N/A	N/A	PJ256
63.2	67.2	N/A	N/A	PJ263
64.2	68.2	N/A	N/A	PJ265
64.7	68.8	N/A	N/A	PJ270
71.8	76.1	N/A	N/A	PJ282
72.6	76.9	N/A	N/A	PJ286
75.7	80.1	N/A	N/A	PJ290
77.5	81.9	N/A	N/A	PJ292
81.7	86.3	N/A	N/A	PJ302
88.4	93.2	N/A	N/A	PJ314
92.4	97.3	65.7	70.6	PJ316
98.4	103.5	71.7	76.8	PJ336
104.6	109.9	77.9	83.2	PJ346
105.9	111.2	81.7	87.1	PJ348
105.5	110.0	78.8	83.0	PJ354
108.4	113.8	88.5	94.2	PJ372
115.3	120.9	91.4	97.1	PJ376
124.8	130.7	98.1	104.0	PJ388
131.3	137.4	104.6	110.7	PJ401*
134.5	139.5	107.7	113.0	PJ417
144.1	150.6	117.4	123.9	PJ435
152.1	158.9	125.4	132.2	PJ442
157.3	164.2	130.6	137.5	PJ456
172.4	179.7	145.7	153.0	PJ486
185.2	192.9	158.5	166.2	PJ515
198.2	206.4	171.5	179.7	PJ536
209.9	218.5	183.2	191.7	PJ570
224.0	233.8	197.3	207.0	PJ583
250.0	262.8	223.3	236.1	PJ636
304.0	315.4	277.3	288.7	PJ746
409.7	424.4	383.0	397.7	PJ955
522.3	540.4	495.6	513.7	PJ1215





O-Belt Pulley Roller

Product Features:

- The O-belt pulley is located the end of the roller which separates the drive area and the conveying area avoiding interference between the O-belt and the conveyed goods.
- The bearing end cap consists of a precision ball bearing, a polymer housing and end cap seal. Combined they provide an attractive, smooth and quiet running roller.
- Temperature range: -5°C +40°C.

Specifications:

Bearing Unit	
Bearing housing	Polyamide, black
End cap	Polypropylene, daRoller green
Precision ball bearing	6002

Drive Element	
O-belt pulley	Polyamide, black



About Duty

- 1. Duty is the maximum conveying capacity of driven roller (it's not roller's maximum load capacity). For more information about the load capacity, refer to the load capacity of 1200 series 1.9" diameter roller on page 20.
- 2. In driven conveying, duty plays a decisive role.
- 3. The duty capacity of the rollers depends on the drive method and drive capacity of the O-belt. Single items should not exceed 65lb (30kg).

Double Groove Pulley Drive

- 1. Simple arrangement. Easy installation and maintenance.
- 2. The driving torque deteriorates rapidly from roller to roller. Typically single MDR can only drive 8-9 rollers. The weight of single items to be conveyed should not exceed 65lb (30kg).

Double Groove Pulley Drive Layout:

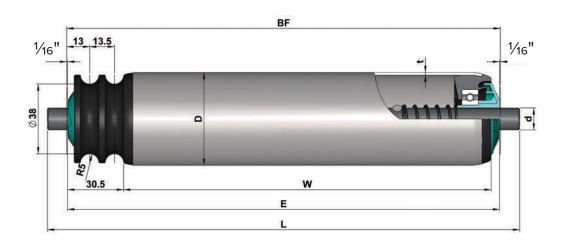


Double Groove Pulley Drive Layout:









2260 Series Spring Loaded

Tube Diameter Imperial (inches)	Tube Diameter Metric (mm)	Shaft	Dimensions
1.9"	48.3	7/16" hex/11mm	BF = E + 1/8"

Tube	D*T	Shaft
		7⁄16"
Steel, zinc plated	1.9" x 16ga	2260-SNC.AFS







2311/2321 Series

Steel Single/Double Sprocket Roller

Product Features:

- Welding the steel sprocket to the steel tube gives it the capacity to transmit high torque and meet the requirements for heavy duty transportation.
- The precision ball bearing is pressed tightly into the steel bearing housing for maximum durability.
- The environmental working conditions are broad. They can be used in both high and low temperature applications.
- The covering on the outside of the sprocket protects the bearings by providing excellent resistance to dust.
- Temperature range: -20°C +80°C.

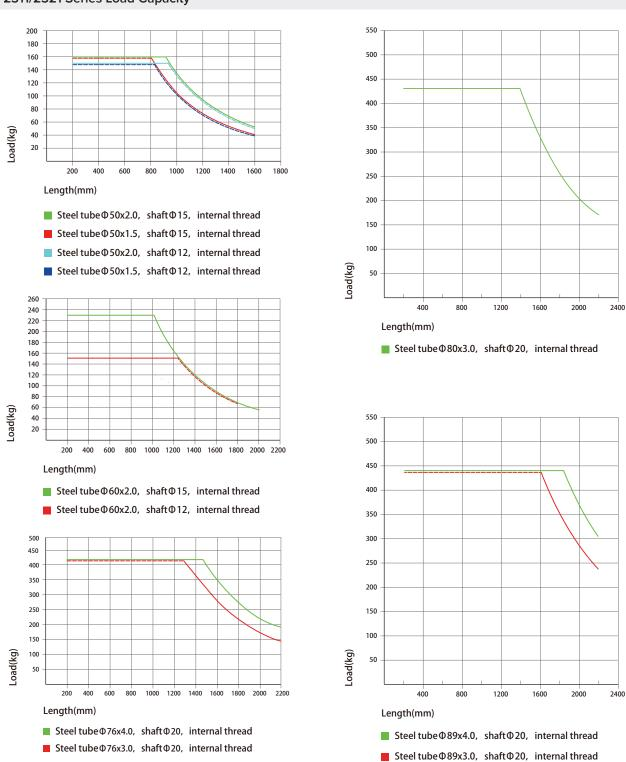
Specifications:

Bearing Unit	
Bearing housing	Steel, zinc plated
Precision ball bearing	6001/6202/6204
Ground sleeve	Polyamide, black

Drive Element	
Sprocket	Steel



2311/2321 Series Load Capacity

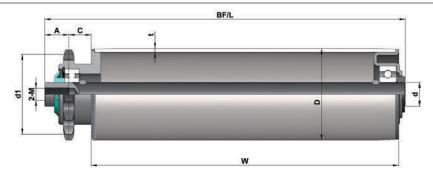


Above data shows the static load capacity of the roller for a uniformly distributed load.

You should also consider the chain tension, motor power drive factors, calculation based on the smallest value.



2311/2321 Series Driven Conveyor Roller



2311 Series Internal Thread

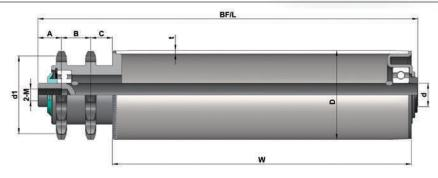
Tube Diameter	Shaft Diameter		Sprocket Style	Α	С	d1
Ф50	Ф12	BF/L=W+40	US40#11T	17	18.5	Ф45.08
Ф50	Ф15	BF/L=W+41	US40#14T	17	18.5	Ф57.07
Ф60	Ф12/15	BF/L=W+41	US40#14T	17	18.5	Ф57.07
Ф76	Ф15	BF/L=W+41	US40#14T	17	18.5	Ф57.07
Ф76	Ф20	BF/L=W+44	US50#13T	20	18.5	Ф66.33
Ф80	Ф20	BF/L=W+44	US50#15T	20	18.5	Ф76.35
Ф89	Ф20	BF/L=W+44	US50#15T	20	18.5	Ф76.35

Tube	D*T		Shaft Diameter	
Tube		Ф12 (M8x15)	Ф15 (М10х20)	Ф20 (М12х25)
	Ф50x1.5	2.311.JHA.ACC	0	
	Ф50х2.0	2.311.JWA.ACC	0	
	Ф60х2.0	2.311.JOA.ACC	2.311.JOA.ADC	
	Ф60х3.0		2.311.JLA.ADC	
Steel, zinc plated	Ф76х3.0		0	2.311.JSA.AEC
	Ф76х4.0			2.311.JRB.AEC
	Ф80х3.0			2.311.J6A.AEC
	Ф89х3.0			2.311.JYA.AEC
	Ф89х4.0			0
	Ф60х3.0		2.311.JLG.ADC	
	Ф76х3.0			2.311.JSG.AEC
Steel, zinc plated with steel flange	Ф76х4.0			0
Steel, Zine plated with Steel hange	Ф80х3.0			2.311.J6G.AEC
	Ф89х3.0			2.311.JYG.AEC
	Ф89х4.0			0
	Ф50х1.5	2.311.NHC.BCC	0	
Stainless steel	Ф60х2.0	2.311.NOC.BCC	2.311.NOC.BDC	
(304)	Ф76х3.0		0	2.311.NSC.BEC

 $[\]bigcirc - \text{Available configuration}$

[№] Φ50, 60mm rollers can be fitted with PVC sleeve (2mm).





2321 Series Internal Thread

	1						I
Tube Diameter	Shaft Diameter		Sprocket Style	Α	В	С	d1
Ф50	Ф12	BF/L=W+62	US40#11T	17	22	18.5	Ф45.08
Ф50	Ф15	BF/L=W+63	US40#14T	17	22	18.5	Ф57.07
Ф60	Ф12/15	BF/L=W+63	US40#14T	17	22	18.5	Ф57.07
Ф76	Ф15	BF/L=W+63	US40#14T	17	22	18.5	Ф57.07
Ф76	Ф20	BF/L=W+69	US50#13T	20	25	18.5	Ф66.33
Ф80	Ф20	BF/L=W+69	US50#15T	20	25	18.5	Ф76.35
Ф89	Ф20	BF/L=W+69	US50#15T	20	25	18.5	Ф76.35

Tube	D*T		Shaft Diameter	
Tube	D1	Ф12 (M8x15)	Ф15 (М10х20)	Ф20 (М12х25)
	Ф50х1.5	2.321.JHA.ACC	0	
	Ф50х2.0	2.321.JWA.ACC	0	
	Ф60х2.0	2.321.JOA.ACC	2.321.JOA.ADC	
	Ф60х3.0		2.321.JLA.ADC	
Steel, zinc plated	Ф76х3.0		0	2.321.JSA.AEC
	Ф76х4.0			2.321.JRB.AEC
	Ф80х3.0			2.321.J6A.AEC
	Ф89х3.0			2.321.JYA.AEC
	Ф89х4.0			0
	Ф60х3.0		2.321.JLG.ADC	
	Ф76х3.0			2.321.JSG.AEC
Steel, zinc plated with steel flange	Ф76х4.0			0
oteet, zine plated war steer hange	Ф80х3.0			2.321.J6G.AEC
	Ф89х3.0			2.321.JYG.AEC
	Ф89х4.0			0
	Ф50х1.5	2.321.NHC.BCC	0	
Stainless steel	Ф60х2.0	2.321.NOC.BCC	2.321.NOC.BDC	
(304)	Ф76х3.0		0	2.321.NSC.BEC

[—]Available configuration \$\tilde{\phi}\$ \phi 50, 60mm rollers can be fitted with PVC sleeve (2mm).



2C21 Series

Sprocket Roller

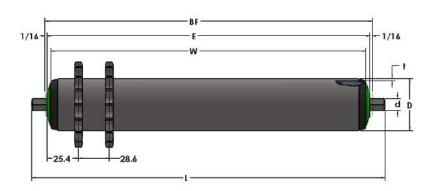
Product Features:

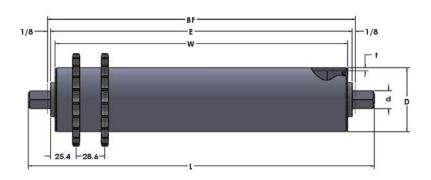
- Fitted with non-precision or semi-precision bearings.
- The ball bearing tolerance is greater than a precision ball bearing.
- Anti-static design.

Specifications:

Bearing Unit	
Semi-precision bearing or non-precision	Steel, Zinc plated








2C21 Series

Tube Diameter Imperial (inches)	Tube Diameter Metric (mm)	Shaft	Dimensions
1.9"	48.3	7/16" hex/11mm	BF = E + 1/8"
2.5"	63.5	¹¹ / ₁₆ " hex/17.5mm	BF = E + 1/8"


Tube	D*T	Shaft				
		Sprockets	₹% steel hex	11/16" steel hex		
Mill Finish Tube	1.9" x 12ga	40A18	2C21-JZC.AFS	-		
Willi Fillisti Tube	1.9" x 12ga	50A15	2C22-JZC.AFS	-		
Galvanized	2.5" x 11ga	40A22	-	2C23-SQC.AJS		
Gaivanized	2.5" x 11ga	60A15	-	2C24-SQC.AJS		



CURVE CONVEYING

The different diameters over the length the tapered roller i.e. small one end and large the other end, provides a velocity to ensure smooth conveying of goods around the curve.

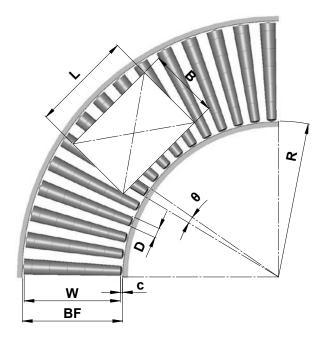




Rollers are listed according to their series and available features.

Products Features	Series	Small Taper Diameter IMPERIAL (inches)	Small Taper Diameter METRIC (mm)	Driving Element	Page
Tapered sleeve, low noise.	1600	Ф2.08", 2.20"	Ф52.9/56		48-49
Tapered sleeve, O-Belt drive, light duty conveying, groove position customized.	2640	Ф2.08", 2.20"	Ф52.9/56		50-51
Tapered sleeve, poly-V drive, medium duty conveying, high speed, low noise.	2650	Ф2.08", 2.20"	Ф52.9/56		52-53





Turn Radius

In theory, the geometric extension line of the tapered roller should join with the center of the radius of the curve frame. By using this method, you can achieve the ideal curve for conveying. It may be calculated using the formula below:

$$R = \frac{D}{K} - c$$

In the formula:

R- turn (inner) radius at inside of frame

D — diameter of the smaller diameter of the taper roller

K — conical degree (the conical degree is expressed by fraction, eg. ½6, ½50, it's reduction formula is K=2*tan θ /2

c — the space between the tapered roller's smaller head and the inner side of the frame.

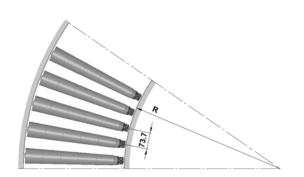
Series	Taper	Small Dia. (D)	Curve Radius (R)
1600	3.6°	52.5	830
2624	3.0	55.6	880
2650	2 6°	52.5	800
2660	3.6°	55.6	850
2640	3.6°	52.5	760
		55.6	810
1500	3.6°	50	790
2521	3.0	50	790

Roller Pitch

The design of roller pitch should follow the principle of "minimum 3 rollers to support the goods at any moment" (refer to page 3)

For poly-V tapered rollers the recommended pitch of poly-V pulleys is 73.7mm.

The angle between tapered rollers should not exceed 5°.



Calculating Roller Length

For straight conveying, generally there is no need to consider the length of the goods but for curved conveying, the length and width of goods and the curve radius are all influencing factors. It may be calculated using the formula below:

$$BF = \sqrt{(R+B)^2 + (L/2)^2} - R + (min.125)$$

In the formula:

BF—— frame inner width

R —— turn (inner) radius

B — width of goods

L —— length of goods

After confirming BF, you can calculate the roller length W and taper sleeve length WT by the available series of tapered roller. The tapered sleeve is the working surface of the tapered roller. The tapered sleeve length WT is available in increments of 50mm. Adjust the calculation result based on the formula.

E.g.: Wit=628, WT=595 W计=561, WT=545



Based on the width of goods, the calculated roller length for a curve is longer than that for a straight conveyor. Typically, the length of the roller for the curve would be used as the default roller length for the entire conveyor system. Where it is not convenient to utilize a uniform roller length, a transitional straight conveyor will need to be installed.





Gravity Tapered Sleeve Roller

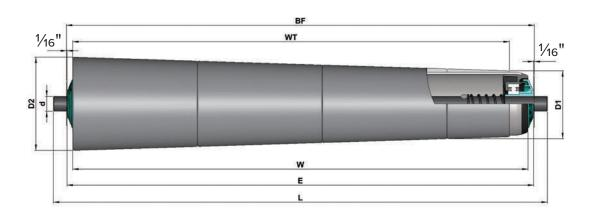
Product Features:

- Based on the 1200 Series, fitted with a grey polypropylene taper sleeve; abrasion resistant, low noise, shockproof.
- The bearing end cap consists of a precision ball bearing, a polymer housing and end cap seal. Combined they provide a smooth and quite running roller.
- The design of the end cap protects the bearings by providing excellent resistance to dust.
- The roller is light and easy to start-up.
- The weight of single items to be conveyed should not exceed 110lb.
- Temperature range: 40° to 104° F (-5°C to 40°C).

Specifications:

Bearing Unit	
Bearing housing	Polyamide, black
End cap	Polypropylene, daRoller green
Precision ball bearing	6002





Tube Diameter Imperial (inches)	Tube Diameter Metric (mm)	Hex Shaft	Dimensions
Ф1.9"	Ф50	⅓16"/11mm	BF = E + 1/8"

Tube	D*T	wt	D1	D2	Shaft Size
Tube	D I	VV I		DZ	11hex
		295	Ф52.5	Ф71	
		345	Ф55.6	Ф77.3	
		395	Ф52.5	Ф77.3	
		445	Ф55.6	Ф83.6	
Ctool sine plated		495	Ф52.5	Ф83.6	
Steel, zinc-plated		545	Ф55.6	Ф89.9	
with polypropelene	Ф50x1.5	595	Ф52.5	Ф89.9	1600-SHC.AFS
tapered segmented - sleeves -		645	Ф55.6	Ф96.2	
		695	Ф52.5	Ф96.2	
		745	Ф55.6	Ф102.5	
		795	Ф52.5	Ф102.5	
		845	Ф55.6	Ф108.8	
		895	Ф52.5	Ф108.8	

Available options:

• stainless tube, bearings, shaft





Double Grooved Tapered Sleeve Roller

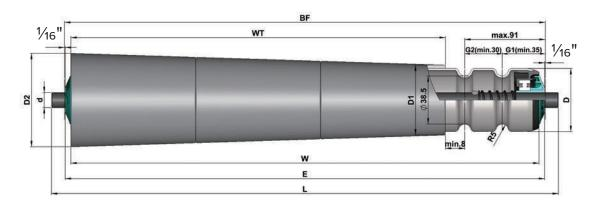
Product Features:

- Based on the 2240 Series, covered with grey polypropylene taper sleeve; abrasion resistant, low noise, shockproof.
- The bearing end cap consists of a precision ball bearing, a polymer housing and end cap seal. Combined they provide a smooth and quiet running roller.
- The design of the end cap protects the bearings by providing excellent resistance to dust.
- The roller is light and easy to start-up.
- The position of the grooves can be customized.
- The duty capacity of the roller depends on the drive capacity of the O-belt. The weight of single items to be conveyed should not exceed 66 lbs.
- Temperature range: 40° to 104° F (-5°C to 40°C).

Specifications:

Bearing Unit	
Bearing housing	Polyamide, black
End cap	Polypropylene, daRoller green
Precision ball bearing	6002





G1 = 55mm std (2.15") G2 = 32mm std (1.25")

2640 Series

Tube Diameter Imperial (inches)	Tube Diameter Metric (mm)		
Ф2.0"	Ф50	7/16"	BF = E + 1/8"

Tube	D*T	wt	D1	D2	Shaft Dia. (d)
					11hex
		300	Ф56	Ф74.9	
		350	Ф52.9	Ф74.9	
		400	Ф56	Ф81.1	
		450	Ф52.9	Ф81.1	
Steel, zinc-plated		500	Ф56	Ф87.4	
•		550	Ф52.9	Ф87.4	
with polypropelene tapered segmented sleeves	Ф50х1.5	600	Ф56	Ф93.7	2640-SHC.AFS
		650	Ф52.9	Ф93.7	
		700	Ф56	Ф100	
		750	Ф52.9	Ф100	
		800	Ф56	Ф106.3	
		850	Ф52.9	Ф106.3	

Available options:

• stainless tube, bearings, shaft





Poly-V Tapered Sleeve Roller

Product Features:

- Based on the 2250 Series, covered with grey polypropylene taper sleeve, abrasion resistant, low noise, shockproof.
- The poly-V pulley is located on the head end of the roller which separates
 the drive area and the conveying area avoiding interference between the
 poly-V belt and the conveyed goods.
- The bearing end cap consists of a precision ball bearing, a polymer housing and end cap seal. Combined they provide a smooth and quiet running roller.
- The design of the end cap protects the bearings by providing excellent resistance to dust.
- ISO9982 PJ series poly-V. Total of 9 grooves at 2.34mm pitch.
- The duty capacity of the roller depends on the type of poly-V belt and transmission layout. The weight of single items to be conveyed should not exceed 110 lbs.
- · The roller is light and easy to start-up.
- Temperature range: 40° to 104° F (- 5° C 40° C).

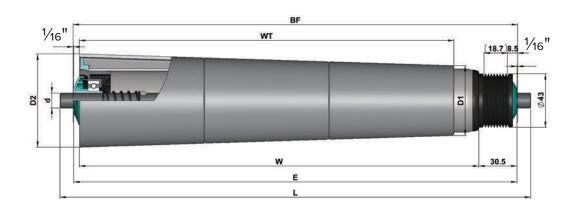
Specifications:

Bearing Unit	
Bearing housing	Polyamide, black
End cap	Polypropylene, daRoller green
Precision ball bearing	6002

Drive Element	
Poly-V wheel	Polyamide, black

Optional poly-V belts are available.





Tube Diameter Imperial (inches)	Tube Diameter Metric (mm)	Shaft Hex	Dimensions
Ф1.96"	Ф50	⅓16"/11mm	BF = E + 1/8"

Tube	D*T	WT	D1	D2	Shaft Dia. (d)
Tube		•	D1	<i>D</i> 2	11hex
		300	Ф56	Ф74.9	
		350	Ф52.9	Ф74.9	
		400	Ф56	Ф81.1	
		450	Ф52.9	Ф81.1	
Ctaal =ina platad		500	Ф56	Ф87.4	
Steel, zinc-plated		550	Ф52.9	Ф87.4	
with polypropelene tapered segmented sleeves	Ф50х1.5	600	Ф56	Ф93.7	2650-SHC.AFS
		650	Ф52.9	Ф93.7	
		700	Ф56	Ф100	
		750	Ф52.9	Ф100	
		800	Ф56	Ф106.3	
		850	Ф52.9	Ф106.3	

Available options:

• stainless tube, bearings, shaft



4664 Brate Drive Suite 400 West Chester Township, OH 45011

Phone: 513.898.1850 Fax: 513.771.3244 info@daroller.com www.daroller.com